
# Steps To Becoming a Scrabble Master: Unlock Your Word Power!



Welcome to the wonderful world of Scrabble, where wordsmiths gather to showcase their linguistic prowess. This classic game of strategy and vocabulary has captivated players for decades, and now it's your turn to join the ranks of Scrabble masters.

Whether you're a seasoned word wizard or a complete novice, this comprehensive guide will provide you with everything you need to know to elevate your Scrabble game to the next level. From the basics of gameplay to advanced strategies, we'll cover it all, helping you to build an unbeatable vocabulary and outmaneuver your opponents with ease.



#### Happy Scrabbling: 5 Steps To Becoming A Better Scrabble Player by Lynn Mitchell 🛧 🛧 🛧 🛧 🔹 4.6 out of 5 Language : English File size : 918 KB Text-to-Speech : Enabled Screen Reader : Supported Enhanced typesetting : Enabled Word Wise : Enabled Print length : 14 pages



#### Chapter 1: The Basics of Scrabble

Let's start with the fundamentals. Scrabble is a board game played with letter tiles, where players take turns forming words on a 15x15 grid. The goal is to score the most points by using high-scoring letters and creating bonus-earning combinations.

- The Board: The Scrabble board consists of 225 squares, including special squares that multiply your score. Landing on these squares can significantly boost your points.
- The Tiles: There are 100 letter tiles in a Scrabble set, each with a different point value. Vowels are more common than consonants, but high-scoring consonants like X, Z, and Q can make a big difference.
- Gameplay: Players take turns drawing 7 tiles from the bag and placing them on the board to form words. Words must connect to existing letters on the board and follow the rules of spelling and grammar.

 Scoring: The point value of each word is determined by the number and value of the letter tiles used. Bonus points can be earned by landing on special squares or creating specific word combinations.

#### Chapter 2: Building a Strong Vocabulary

The key to success in Scrabble is having a vast and varied vocabulary. Here are some tips to expand your word power:

- Read Widely: Dive into books, magazines, and newspapers to encounter new words and phrases. Pay attention to the context and usage of unfamiliar words.
- Use a Dictionary: Keep a dictionary handy to look up unfamiliar words and their definitions. Study the different meanings and nuances of words to increase your understanding.
- Play Word Games: Engage in other word games like crossword puzzles, anagrams, and word searches to exercise your brain and expand your vocabulary.
- Memorize High-Scoring Words: Familiarize yourself with common high-scoring words like "zaftig," "jamb," and "quixotic." These words can make a big impact on your overall score.

### Chapter 3: Mastering Scrabble Strategy

Once you have a solid vocabulary, it's time to delve into the strategic aspects of Scrabble. Here are some key strategies to help you outplay your opponents:

• **Control the Center:** Aim to place your words in the center of the board, as this gives you more opportunities to connect with existing

letters.

- Use High-Scoring Letters Wisely: Don't waste high-scoring letters on short words. Try to use them in longer words or combinations that will earn you more points.
- Create Bonus-Earning Combinations: Look for opportunities to create words that land on bonus squares or use prefixes and suffixes to multiply your score.
- Play Defensively: Don't just focus on scoring points. Think about how your moves can block your opponents from scoring big.

#### **Chapter 4: Advanced Scrabble Techniques**

For those who want to take their Scrabble skills to the next level, here are some advanced techniques to consider:

- Anagramming: Learn to recognize and rearrange letter combinations to form new words. This can be especially useful when you're stuck with a difficult rack.
- Prefixes and Suffixes: Familiarize yourself with common prefixes and suffixes, as they can be added to existing words to boost your score.
- Challenging Words: If you suspect your opponent has played an invalid word, don't hesitate to challenge it. If the challenge is successful, your opponent loses their turn.
- Tile Management: Pay attention to the tiles remaining in the bag. This can help you anticipate what letters your opponents might have and plan your strategy accordingly.


#### **Chapter 5: Practice Makes Perfect**

As with any skill, practice is essential to becoming a Scrabble master. Here are some tips for honing your skills:

- Play Regularly: The more you play, the more comfortable you'll become with the game mechanics and strategies.
- Analyze Your Games: After each game, take some time to reflect on your moves and identify areas for improvement.
- Use Online Resources: There are numerous online Scrabble resources available, including word lists, strategy guides, and practice games.
- Join a Scrabble Club: Connecting with other Scrabble enthusiasts can provide valuable insights and opportunities to improve your game.

With dedication and practice, you can become a formidable Scrabble player. Remember, the key to success lies in building a strong vocabulary and mastering the strategic aspects of the game. Embrace the challenge, expand your word power, and let your inner wordsmith shine.

So, gather your friends or family, grab a Scrabble board, and embark on a journey of linguistic adventure. May the best wordsmith win!




Happy Scrabbling: 5 Steps To Becoming A Better

Scrabble Player by Lynn Mitchell


<b>★ ★ ★ ★ 4</b> .6 •	οι	ut of 5
Language	:	English
File size	:	918 KB
Text-to-Speech	;	Enabled
Screen Reader	:	Supported
Enhanced typesetting	1:	Enabled
Word Wise	:	Enabled
Print length	;	14 pages





# The Original Home School: A Journey of Love, Learning, and Life

In the annals of education, there is no more fascinating or inspiring story than that of the original home school. It is a tale of love, learning, and...



## African American Education in Slavery and Freedom: The John Hope Franklin Institute

The history of African American education in the United States is a complex and often painful one. From the days of slavery, when African Americans were...