
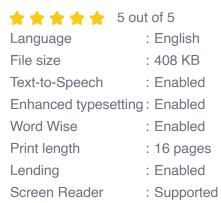
Successfully Securing F1 Visa At First Appearance: An Expert's Guide

Securing an F1 visa at your first appearance can be a daunting task, but it is not impossible. By following the expert advice in this article, you can increase your chances of success.



SUCCESSFULLY SECURING F1 VISA AT FIRST APPEARANCE: ... with practical interview questions

answered by Spy Master





1. Prepare thoroughly

The most important step in successfully securing an F1 visa is to prepare thoroughly. This means gathering all of the required documentation, practicing your interview skills, and researching the visa process.

Here is a list of the required documentation:

A valid passport

- A Form I-20 from an SEVP-certified school
- Proof of financial support
- A SEVIS fee receipt
- Two passport-sized photos

In addition to gathering the required documentation, you should also practice your interview skills. This means rehearsing your answers to common interview questions and practicing speaking clearly and concisely.

Finally, you should research the visa process. This will help you understand the steps involved in applying for a visa and what to expect during your interview.

2. Be confident and articulate

When you go for your interview, it is important to be confident and articulate. This will show the consular officer that you are serious about your studies and that you are prepared to succeed in the United States.

Here are some tips for being confident and articulate during your interview:

- Make eye contact with the consular officer.
- Speak clearly and concisely.
- Answer questions directly and honestly.
- Be prepared to talk about your academic goals and your plans for the future.

3. Dress professionally

First impressions matter, so it is important to dress professionally for your interview. This means wearing clean, pressed clothes and avoiding casual attire.

Here are some tips for dressing professionally for your interview:

- Wear a suit or dress pants and a button-down shirt.
- Make sure your clothes are clean and pressed.
- Avoid wearing casual attire, such as jeans, t-shirts, or sneakers.

4. Arrive on time

Punctuality is important for any interview, but it is especially important for a visa interview. Arriving on time shows the consular officer that you are respectful of their time.

Here are some tips for arriving on time for your interview:

- Give yourself plenty of time to get to the embassy or consulate.
- Factor in traffic and parking delays.
- Arrive at least 15 minutes early for your interview.

5. Be prepared for the interview

The consular officer will ask you a variety of questions during your interview. It is important to be prepared for these questions so that you can answer them confidently and honestly.

Here are some common interview questions:

- Why do you want to study in the United States?
- What are your academic goals?
- What are your plans for the future?
- How will you finance your studies?
- Do you have any family or friends in the United States?

6. Be honest and truthful

It is important to be honest and truthful during your interview. The consular officer will be able to tell if you are lying, and this will hurt your chances of getting a visa.


Here are some tips for being honest and truthful during your interview:

- Answer questions directly and honestly.
- Do not exaggerate or lie about your qualifications or experience.
- Be prepared to provide documentation to support your claims.

7. Follow up after your interview

After your interview, you should follow up with the embassy or consulate to check on the status of your application. You can do this by email or phone.

If you have not heard back from the embassy or consulate within a few weeks, you should contact them again. This will show the consular officer that you are still interested in getting a visa.




SUCCESSFULLY SECURING F1 VISA AT FIRST **APPEARANCE: ... with practical interview questions**

answered by Spy Master




Language : English : 408 KB File size Text-to-Speech : Enabled Enhanced typesetting: Enabled Word Wise : Enabled Print length : 16 pages : Enabled Lending Screen Reader : Supported





The Original Home School: A Journey of Love, Learning, and Life

In the annals of education, there is no more fascinating or inspiring story than that of the original home school. It is a tale of love, learning, and...



African American Education in Slavery and Freedom: The John Hope Franklin Institute

The history of African American education in the United States is a complex and often painful one. From the days of slavery, when African Americans were...