Unlock College Success: The Insider Guide to Admissions

Table of Contents

- 1. Section 1: Crafting a Winning Application
- 2. Section 2: The Art of Writing Standout Essays
- 3. Section 3: Maximizing Your Extracurriculars
- 4. Section 4: Securing Excellent Recommendations
- 5. Section 5: Navigating the Interview Process
- 6. Section 6: Financial Aid and Affordability

Section 1: Crafting a Winning Application

First impressions matter. As you prepare your college application, it's crucial to craft a polished and compelling narrative that showcases your unique strengths and aspirations. Here's how:

- Understand the Application Timeline: Know the deadlines and specific requirements for each college you're applying to.
- Highlight Your Achievements: Showcase your academic prowess, extracurricular activities, and leadership experiences.

- Demonstrate Character and Values: Convey your personal attributes, such as integrity, grit, and community involvement.
- Proofread and Edit: Carefully review your application for any errors or inconsistencies.

Section 2: The Art of Writing Standout Essays

Your personal statement and supplemental essays are your chance to tell your story. They provide insights into who you are, your motivations, and why you're the perfect fit for the college of your dreams.



The Insider's Guide to College Admissions: 10 Steps You Need To Follow To Get Into A Great School

by Karen Rose Smith

4.5 out of 5

Language : English

File size : 906 KB

Text-to-Speech : Enabled

Screen Reader : Supported

Enhanced typesetting : Enabled

Print length : 31 pages

Lending : Enabled



- Brainstorm and Outline: Determine the key themes you want to convey and organize your thoughts.
- Show, Don't Tell: Use vivid language and specific examples to bring your experiences to life.

 Get Feedback: Seek constructive criticism from teachers, counselors, or trusted adults.

Section 3: Maximizing Your Extracurriculars

Extracurricular activities showcase your interests, leadership abilities, and commitment to your community. Here's how to make the most of them:

- Choose Activities You're Passionate About: Pursue activities that align with your interests and values.
- Strive for Excellence: Aim to excel in your chosen activities, whether it's sports, music, or volunteering.
- Seek Leadership Roles: Take on leadership positions within your extracurriculars to demonstrate your responsibility.

Section 4: Securing Excellent Recommendations

Strong recommendations from teachers, counselors, and mentors can significantly boost your application. Here's how to ask for and secure excellent letters:

- Identify Suitable Recommenders: Choose individuals who know you well and can provide specific examples of your strengths.
- Request Politely: Ask for recommendations in a respectful and timely manner, providing ample notice.
- Provide Supporting Materials: Supply your recommenders with your resume, activities list, and any additional information they may need.

Section 5: Navigating the Interview Process

If you're fortunate enough to secure an interview, it's your chance to make a lasting impression. Here are some tips for a successful interview:

- Prepare and Research: Familiarize yourself with the college, its programs, and the interviewer's background.
- Dress Professionally: First impressions matter, so make sure you dress appropriately.
- Practice Answering Common Questions: Anticipate questions about your academics, extracurriculars, and aspirations.

Section 6: Financial Aid and Affordability

College is a significant investment. Understanding financial aid options is crucial for making informed decisions.

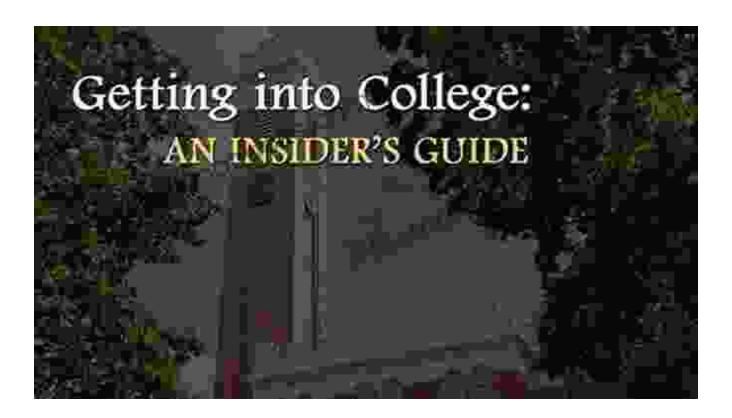
- Complete the FAFSA: The Free Application for Federal Student Aid (FAFSA) determines your eligibility for federal and state financial aid.
- Explore Scholarships: Numerous scholarships are available, both merit-based and need-based.
- Consider Student Loans: Student loans may be necessary to cover remaining expenses not covered by other sources of aid.

Unlock Your College Dream

The journey to college can be daunting, but with the right guidance and preparation, you can increase your chances of admission to the colleges of

your dreams. The Insider Guide to College Admissions provides a comprehensive roadmap to help you navigate the complexities of the college application process and achieve your educational aspirations.

Get your copy today and unlock the secrets to college success!





The Insider's Guide to College Admissions: 10 Steps You Need To Follow To Get Into A Great School

by Karen Rose Smith

★★★★★ 4.5 out of 5

Language : English

File size : 906 KB


Text-to-Speech : Enabled

Screen Reader : Supported

Enhanced typesetting: Enabled


Print length : 31 pages

Lending : Enabled



The Original Home School: A Journey of Love, Learning, and Life

In the annals of education, there is no more fascinating or inspiring story than that of the original home school. It is a tale of love, learning, and...



African American Education in Slavery and Freedom: The John Hope Franklin Institute

The history of African American education in the United States is a complex and often painful one. From the days of slavery, when African Americans were...